


Revamp your home with these carefully crafted

### **Décor Hacks**



This is your guide to creating a beautiful and well-designed living space. We will explore common mistakes people make in their home decor and provide practical solutions to fix them.

Empowering you to create a space that reflects your personality and enhances your daily life.



## Perfecting Colour Harmony




Mistake: Overwhelming Colour Schemes

**Solution:** Embrace the power of a cohesive colour palette. Use the 60-30-10 rule, where 60% is the dominant colour, 30% is the secondary colour, and 10% is the accent colour. Harmonise these hues throughout your space to create balance and visual appeal.



## Furniture Arrangement and Scale



Mistake: Misaligned Furniture

**Solution:** Arrange your furniture to encourage conversation and flow. Avoid pushing all pieces against the walls. Instead, create intimate seating areas and consider the scale of your furniture in relation to the room's size. Proportion is key!



# Lighting and Ambiance




Mistake: Insufficient Lighting

**Solution:** Illuminate your space effectively with layeredlighting. Combine ambient, task, and accent lighting for functionality and ambiance. Experiment with different light sources and intensities to set the mood you desire.



# Wall Art and Decor



Mistake: Misplaced and Cluttered Wall Art

**Solution:** Display your artwork at eye level, ensuring it relates to the furniture and surroundings. Avoid cluttering walls with too many pieces. Opt for larger artwork to make a bold statement or create a gallery wall that tells a cohesive story.



# Texture and Layers



Mistake: Lack of Texture

**Solution:** Add depth and interest to your space by incorporating various textures. Combine smooth, rough, soft, and patterned elements. Mix fabrics, materials, and finishes to create a visually stimulating and cosy atmosphere.



#### Functional Storage Solutions



Mistake: Disorganized and Overflowing Storage

**Solution:** Utilise smart storage solutions to keep your space clutter-free. Invest in multifunctional furniture, maximise vertical space with shelves, and utilise stylish storage containers to maintain order while enhancing your decor.



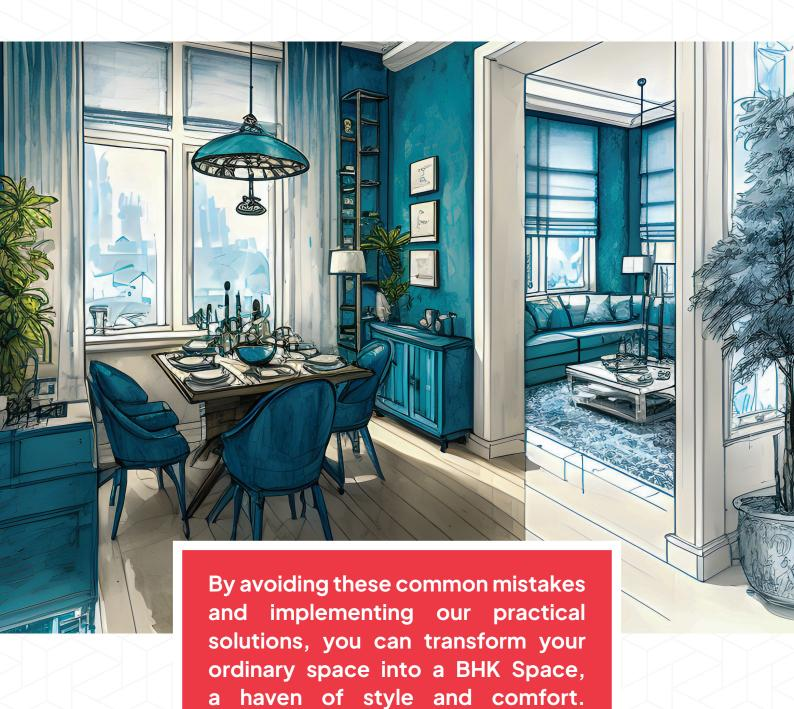
### Personal Touch



Mistake: Generic and Impersonal Decor

**Solution:** Infuse your space with your personality and interests. Display meaningful items, such as travel souvenirs or family heirlooms, to create a sense of authenticity. Mix old and new elements to tell your unique story.





Remember, the key to successful

home decor lies in creating a

personalised

harmonious and

environment